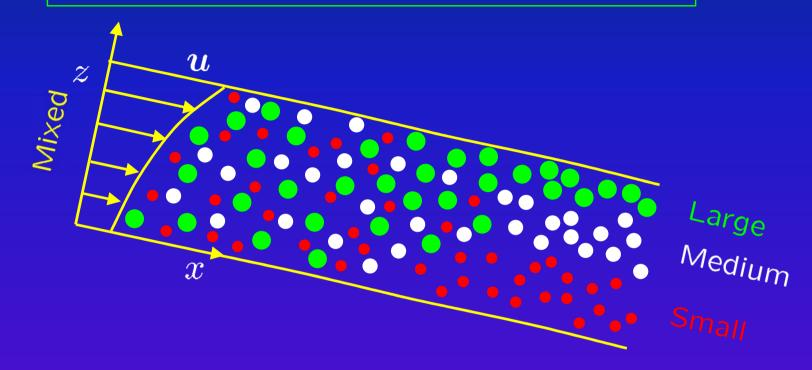


Reverse distribution grading Large Medium Surface avalanche Slowly rotating mixture Gray & Ancey (2011) J. Fluid Mech. 678, 535-588

Particle-size segregation and diffusive-remixing



- kinetic sieving is the key segregation mechanism
 - small particles more likely to fall down into gaps
 - and then force large particles up
 - to create inversely graded layers
- diffusive-remixing competes against this

Mixture framework

• the volume fraction ϕ^{ν} of constituent ν , per unit volume of mixture, lies in the range

$$0 \le \phi^{\nu} \le 1$$
.

and their sum

$$\sum_{\forall \nu} \phi^{\nu} = 1.$$

 In standard mixture theory the partial and intrinsic density, stress, pressure and velocity fields satisfy

$$\rho^{\nu} = \phi^{\nu} \rho^{\nu*}, \quad \sigma^{\nu} = \phi^{\nu} \sigma^{\nu*}, \quad p^{\nu} = \phi^{\nu} p^{\nu*}, \quad u^{\nu} = u^{\nu*}$$

The bulk density and pressure are defined as

$$\rho = \sum_{\forall \nu} \rho^{\nu}, \quad p = \sum_{\forall \nu} p^{\nu}.$$

Mass and momentum balances for each constituent

Each constituent satisfies individual mass

$$\frac{\partial \rho^{\nu}}{\partial t} + \nabla \cdot (\rho^{\nu} \boldsymbol{u}^{\nu}) = 0,$$

and momentum balances

$$\frac{\partial}{\partial t}(\rho^{\nu}u^{\nu}) + \nabla \cdot (\rho^{\nu}u^{\nu} \otimes u^{\nu}) = \nabla \cdot \sigma^{\nu} + \rho^{\nu}g + \beta^{\nu},$$

where \otimes is the dyadic product and g is the gravitational acceleration vector.

• The interaction force $oldsymbol{eta}^{
u}$ is the force exerted on phase u by all the other constituents. Their sum

$$\sum_{orall
u} eta^
u = 0.$$

Bulk lithostatic pressure

- Particles have the same intrinsic density $\rho^{\nu*} = \rho_0$
- Acceleration terms are negligible in the z direction.
- The normal momentum balances sum to

$$\frac{\partial p}{\partial z} = -\rho g \cos \zeta,$$

where g is the gravitational acceleration.

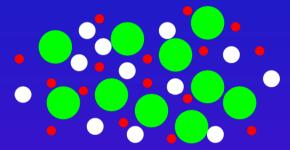
• Since ρ is constant and the free-surface z=s(x,t) is traction free, this can be integrated to show that the pressure is lithostatic

$$p = \rho g(s - z) \cos \zeta.$$

Compatible with existing avalanche models

Non-standard partial/intrinsic pressure relation

 As small particles percolate downwards, they support less of the overburden pressure ⇒ large grains support more of the load.



 suggests a partial/intrinsic pressure relation that differs from standard mixture theory

$$p^{\nu} = f^{\nu} p,$$

where $f^{\nu} \neq \phi^{\nu}$ determines the proportion of the pressure carried by each constituent. Their sum

$$\sum_{orall
u} f^
u = 1.$$

Interaction drag

Interaction drag consists of three terms

$$\boldsymbol{\beta}^{\nu} = p\nabla f^{\nu} - \rho^{\nu}c(\boldsymbol{u}^{\nu} - \boldsymbol{u}) - \rho d\nabla \phi^{\nu},$$

- c is the coefficient of inter-particle drag, d is the coefficient of diffusive remixing
- barycentric (bulk) velocity defined by

$$\rho \boldsymbol{u} = \sum_{\forall \nu} \rho^{\nu} \boldsymbol{u}^{\nu}.$$

• The constituent velocities are assumed equal to the bulk velocity in the down- and cross-slope directions

$$u^{\nu}=u, \quad v^{\nu}=v.$$

Momentum balance of each constituent in the normal direction

Assuming normal accelerations are negligible

$$\phi^{\nu}w^{\nu} = \phi^{\nu}w + (f^{\nu} - \phi^{\nu})(g/c)\cos\zeta - (d/c)\frac{\partial\phi^{\nu}}{\partial z},$$

$$f^{\nu} - \phi^{\nu} > 0 \text{ particles rise}$$

$$f^{\nu} - \phi^{\nu} = 0 \text{ no relative motion}$$

$$f^{\nu} - \phi^{\nu} < 0 \text{ particles percolate downwards}$$

 When any class of particles are in a pure phase they must carry all of the load

$$f^{\nu}=1$$
, when $\phi^{\nu}=1$,

 When there are no particles of that phase, they cannot carry any of the load

$$f^{\nu}=0$$
, when $\phi^{\nu}=0$.

Additive decomposition of the perturbations

• If any two constituents are found in isolation, the form of f^{ν} must reduce to bidisperse case, e.g.

$$f^l = \phi^l + B_{ls}\phi^l\phi^s,$$

This suggests an additive decomposition

$$f^{\nu} = \phi^{\nu} + \sum_{\forall \mu} B_{\nu\mu} \phi^{\nu} \phi^{\mu},$$

- $B_{(\nu\nu)}=0, \quad \forall \nu,$ no perturbations exerted by any constituent on itself
- $\overline{\bullet} \ \overline{B_{\nu\mu}} = -B_{\mu\nu}, \quad \forall \nu \neq \mu, \ \nu \ \text{equal and opposite to} \ \mu$
- then $\sum f^{\nu} = 1$ is automatically satisfied.

The multi-component segregation remixing equation

ullet Non-dimensionalizing on typical thickness H, length L and velocity U implies that

$$w^{
u} = w + \sum_{\forall \mu} S_{
u\mu} \phi^{\mu} - D_r \frac{\partial}{\partial z} (\ln \phi^{
u}),$$

where

$$S_{\nu\mu} = \frac{Lg\cos\zeta}{HUc} B_{\nu\mu}, \quad D_r = \frac{DL}{H^2U}.$$

• The non-dimensional segregation remixing equation for phase ν is therefore

$$\frac{\partial \phi^{\nu}}{\partial t} + \nabla \cdot (\phi^{\nu} \boldsymbol{u}) + \frac{\partial}{\partial z} \left(\sum_{\forall \mu} S_{\nu\mu} \phi^{\nu} \phi^{\mu} \right) = \frac{\partial}{\partial z} \left(D_r \frac{\partial \phi^{\nu}}{\partial z} \right),$$

Bi-disperse mixtures

 The multi-component theory yields two equations for the large and small particles

$$\frac{\partial \phi^{l}}{\partial t} + \nabla \cdot (\phi^{l} \boldsymbol{u}) + \frac{\partial}{\partial z} (S_{ls} \phi^{l} \phi^{s}) = \frac{\partial}{\partial z} \left(D_{r} \frac{\partial \phi^{l}}{\partial z} \right),$$

$$\frac{\partial \phi^{s}}{\partial t} + \nabla \cdot (\phi^{s} \boldsymbol{u}) - \frac{\partial}{\partial z} (S_{ls} \phi^{s} \phi^{l}) = \frac{\partial}{\partial z} \left(D_{r} \frac{\partial \phi^{s}}{\partial z} \right).$$

• The summation condition $\sum \phi^{\nu} = 1$ implies

$$\phi^l + \phi^s = 1,$$

Large particle concentration can be eliminated

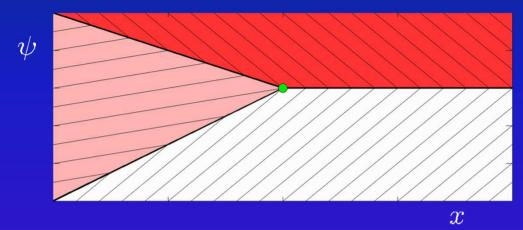
$$\frac{\partial \phi^s}{\partial t} + \nabla \cdot (\phi^s u) - \frac{\partial}{\partial z} (S_{ls} \phi^s (1 - \phi^s)) = \frac{\partial}{\partial z} \left(D_r \frac{\partial \phi^s}{\partial z} \right).$$

Gray & Thornton (2005) *Proc. Roy. Soc. A.* **461**, 1447-1473. Gray & Chugunov (2006) *J. Fluid Mech.* **569**, 365-398.



Consistent with experiments of Savage & Lun (1988) and Vallance & Savage (2000)

Steady-state concentration shocks in absence of diffusive-remixing



• shock height s(x) satisfies the jump condition

$$\left[\phi u \frac{ds}{dx} + S_{ls} \phi (1 - \phi) \right] = 0 \quad \Rightarrow \quad u \frac{ds}{dx} = S_{ls} (\phi^+ + \phi^- - 1)$$

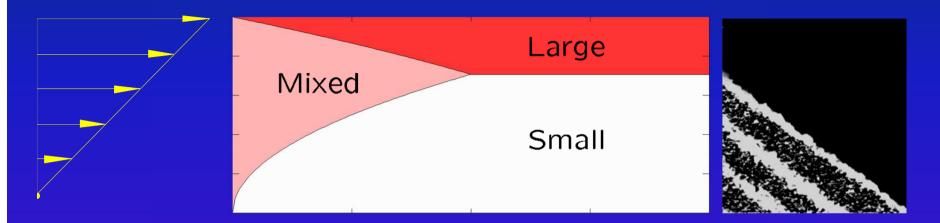
Using depth-integrated velocity coordinates

$$\psi = \int_0^z u(z') \, dz'$$

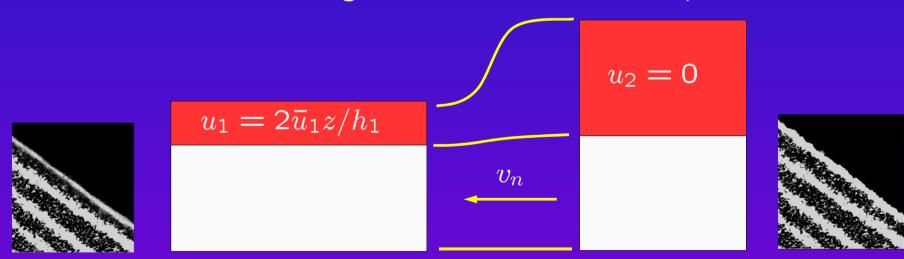
• this can be integrated to show there are three intersecting shocks for a homogeneous inflow with $\phi=\phi_0$

$$\psi_1 = S_{ls}\phi_0 x$$
, $\psi_2 = 1 - S_{ls}(1 - \phi_0)x$, $\psi_3 = \phi_0$

• within the flowing avalanche the particles "inverse-grade"



- when they stop the upper layers expand more
- because there is a higher mass flux at the top



A ternary mixture of large medium and small particles

Theory gives three equations

$$\frac{\partial \phi^{l}}{\partial t} + \nabla \cdot (\phi^{l} \boldsymbol{u}) + \frac{\partial}{\partial z} (S_{lm} \phi^{l} \phi^{m} + S_{ls} \phi^{l} \phi^{s}) = \frac{\partial}{\partial z} \left(D_{r} \frac{\partial \phi^{l}}{\partial z} \right)
\frac{\partial \phi^{m}}{\partial t} + \nabla \cdot (\phi^{m} \boldsymbol{u}) + \frac{\partial}{\partial z} (-S_{lm} \phi^{m} \phi^{l} + S_{ms} \phi^{m} \phi^{s}) = \frac{\partial}{\partial z} \left(D_{r} \frac{\partial \phi^{m}}{\partial z} \right)
\frac{\partial \phi^{s}}{\partial t} + \nabla \cdot (\phi^{s} \boldsymbol{u}) + \frac{\partial}{\partial z} (-S_{ls} \phi^{s} \phi^{l} - S_{ms} \phi^{s} \phi^{m}) = \frac{\partial}{\partial z} \left(D_{r} \frac{\partial \phi^{s}}{\partial z} \right)$$

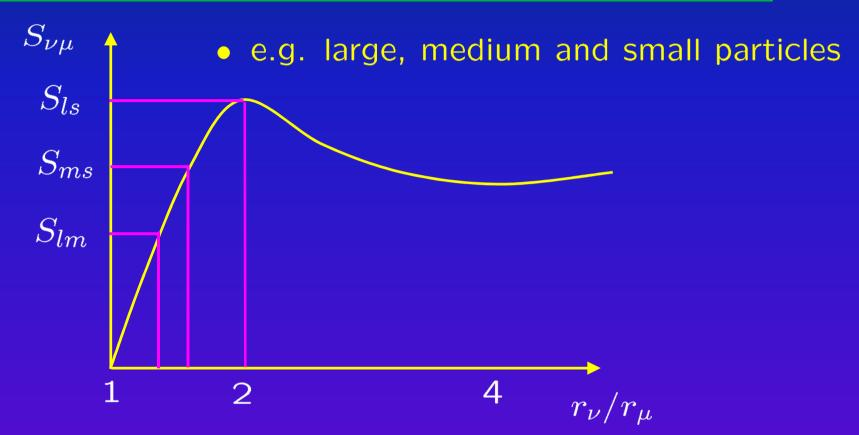
• Sum $\phi^l + \phi^m + \phi^s = 1$ allows ϕ^m to be eliminated

$$\frac{\partial \phi^{l}}{\partial t} + \nabla \cdot (\phi^{l} \boldsymbol{u}) + \frac{\partial}{\partial z} (S_{lm} \phi^{l} (1 - \phi^{l} - \phi^{s}) + S_{ls} \phi^{l} \phi^{s}) = \frac{\partial}{\partial z} \left(D_{r} \frac{\partial \phi^{l}}{\partial z} \right)$$

$$\frac{\partial \phi^{s}}{\partial t} + \nabla \cdot (\phi^{s} \boldsymbol{u}) + \frac{\partial}{\partial z} (-S_{ls} \phi^{s} \phi^{l} - S_{ms} \phi^{s} (1 - \phi^{l} - \phi^{s})) = \frac{\partial}{\partial z} \left(D_{r} \frac{\partial \phi^{s}}{\partial z} \right)$$

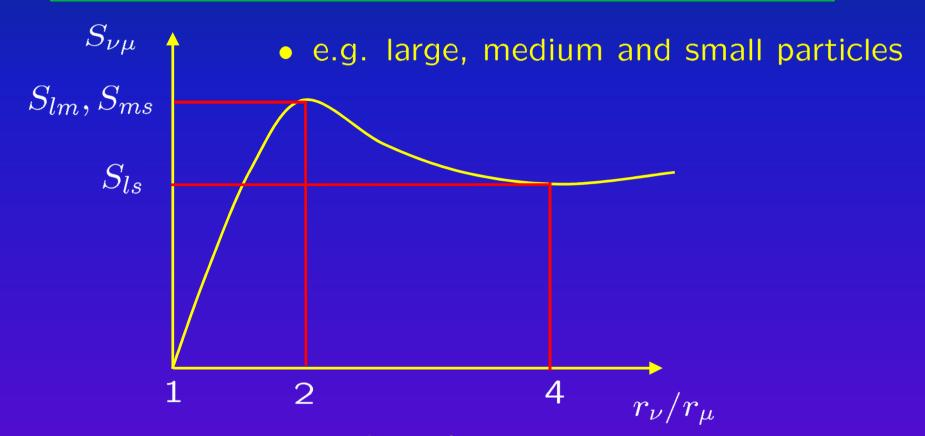
• We will see diffusion is important to maintain well-posedness

Use bi-disperse experiments to determine segregation rates



- Golick & Daniels (2009) suggest segregation rate may have maximum at a grain size ratio of two
- \Rightarrow segregation rates S_{ls}, S_{lm}, S_{ms} are not ordered

Use bi-disperse experiments to determine segregation rates



- Golick & Daniels (2009) suggest segregation rate may have maximum at a grain size ratio of two
- \Rightarrow segregation rates S_{ls}, S_{lm}, S_{ms} are not ordered

Characteristic wave-speeds

• Defining $\phi = (\phi^l, \phi^m, \phi^s)^T$ system can be written as

$$\frac{D\phi}{Dt} + A \frac{\partial \phi}{\partial z} = 0,$$

$$A = \begin{pmatrix} S_{lm}\phi^m + S_{ls}\phi^s & S_{lm}\phi^l & S_{ls}\phi^l \\ -S_{lm}\phi^m & -S_{lm}\phi^l + S_{ms}\phi^s & S_{ms}\phi^m \\ -S_{ls}\phi^s & -S_{ms}\phi^s & -S_{ls}\phi^l - S_{ms}\phi^m \end{pmatrix}.$$

The characteristic wave speeds are given by

$$\det(A - \lambda I) = 0,$$

• The eigenvalue $\lambda = 0$ is easily spotted, which leaves

$$\lambda^2 + \gamma_1 \lambda + \gamma_2 = 0,$$

The two characteristic wave speeds are therefore

$$\lambda_{1,2} = (-\gamma_1 \pm \sqrt{\Delta})/2.$$

Ω_3 $S_{ls} = 1$, $S_{lm} = 0.3$, $S_{ms} = 0.1$ 0.8 0.8 0.6 ϕ^l ϕ^l 0.4 0.2 0.2 0.4 0.6 0.8 0.2 0.4 0.6 ϕ^s The discriminant

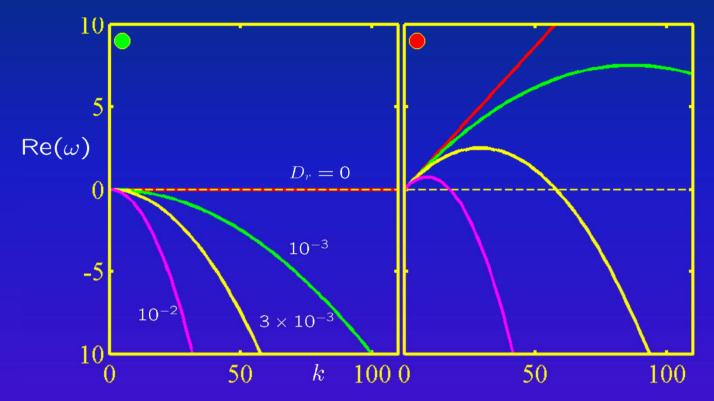
$$\Delta = [(S_{ls} - 2S_{lm} - S_{ms})\phi^l + (S_{ls} - S_{lm} - 2S_{ms})\phi^s + S_{lm} + S_{ms}]^2 - 4(S_{ls} - S_{ms})(S_{ls} - S_{lm})\phi^l\phi^s.$$

• When this is positive there are two real distinct roots and system is strictly hyperbolic

$$\begin{array}{lll} \Omega_1: & S_{ms} \geq S_{ls} \geq S_{lm}, & \text{hyperbolic} \\ \Omega_2: & S_{lm} \geq S_{ls} \geq S_{ms}, & \text{hyperbolic} \\ \Omega_3: & S_{ls} > S_{lm} & \text{and} & S_{ls} > S_{ms}, & \text{hyperbolic} \\ \Omega_4: & S_{ls} < S_{lm} & \text{and} & S_{ls} < S_{ms}, & \text{looses hyperbolicity} \end{array}$$

0.8

 Ω_4



• Linear stability about a constant base state $\phi^{\nu} = \phi_0^{\nu}$

$$\phi^{\nu} = \phi_0^{\nu} + C_{\nu} \exp(ikz + \omega t)$$

The largest real root

$$\mathsf{Re}(\omega) = \left\{ egin{array}{ll} -D_r k^2, & \Delta_0 \geq 0, \ -D_r k^2 + rac{k}{2} \sqrt{-\Delta_0}, & \Delta_0 < 0. \end{array}
ight.$$

• If $D_r = 0 \Rightarrow$ Hadamard unstable and ill-posed in Ω_4

Time dependent diffuse solutions

Homogeneous initial state with a small perturbation

$$\phi^l(z,0) = \phi_0^l + 0.01 \sin(2\pi nz),$$

 $\phi^s(z,0) = \phi_0^s - 0.01 \sin(2\pi nz),$

Solve using a standard Galerkin finite element method

$$\frac{\partial \phi^{l}}{\partial t} + \frac{\partial}{\partial z} (S_{lm} \phi^{l} (1 - \phi^{l} - \phi^{s}) + S_{ls} \phi^{l} \phi^{s}) = \frac{\partial}{\partial z} \left(D_{r} \frac{\partial \phi^{l}}{\partial z} \right)$$

$$\frac{\partial \phi^{s}}{\partial t} + \frac{\partial}{\partial z} (-S_{ls} \phi^{s} \phi^{l} - S_{ms} \phi^{s} (1 - \phi^{l} - \phi^{s})) = \frac{\partial}{\partial z} \left(D_{r} \frac{\partial \phi^{s}}{\partial z} \right)$$

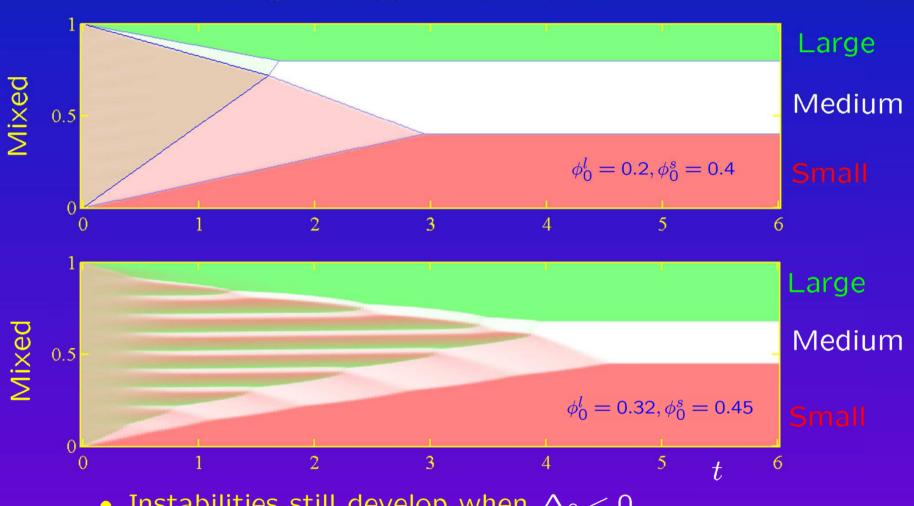
subject to no-flux conditions

$$\mathcal{F}^{
u} = -\sum_{orall \mu} S_{
u\mu} \phi^{
u} \phi^{\mu} + D_r rac{\partial \phi^{
u}}{\partial z} = 0, \quad ext{on} \quad z = 0, 1$$

using Matlab inbuilt function pdepe

Diffusive remixing regularizes the theory

$$\Omega_4$$
: $S_{ls} = 1/8$, $S_{lm} = 1$, $S_{ms} = 3/8$, $D_r = 10^{-3}$



- Instabilities still develop when $\Delta_0 < 0$
- BUT are annihilated after a finite distance

Two-dimensional steady-state solutions

• Homogeneous inflow at x = 0

$$\phi^{\nu}(0,z) = \phi_0^{\nu}$$

with prescribed exponential downstream velocity field

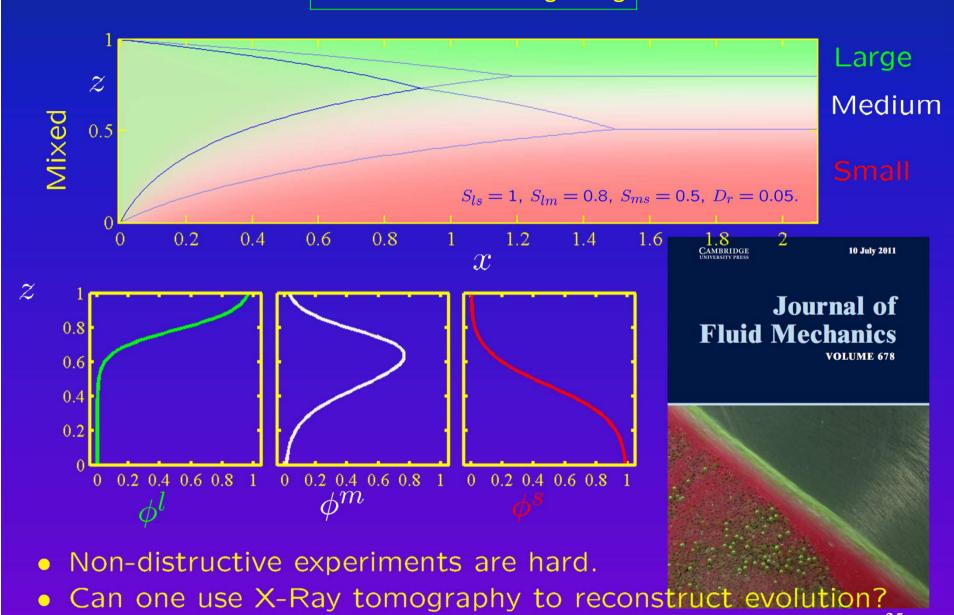
$$u(z) = \frac{\beta \exp(\beta z)}{\exp(\beta) - 1}, \quad \beta > 0.$$

Solve the two-dimensional steady problem


$$u\frac{\partial\phi^{l}}{\partial x} + \frac{\partial}{\partial z}(S_{lm}\phi^{l}(1 - \phi^{l} - \phi^{s}) + S_{ls}\phi^{l}\phi^{s}) = \frac{\partial}{\partial z}\left(D_{r}\frac{\partial\phi^{l}}{\partial z}\right)$$
$$u\frac{\partial\phi^{s}}{\partial x} + \frac{\partial}{\partial z}(-S_{ls}\phi^{s}\phi^{l} - S_{ms}\phi^{s}(1 - \phi^{l} - \phi^{s})) = \frac{\partial}{\partial z}\left(D_{r}\frac{\partial\phi^{s}}{\partial z}\right)$$

- subject to no-flux conditions at z = 0, 1
- using Matlab inbuilt function pdepe (Galerkin Method)


Reverse distribution grading



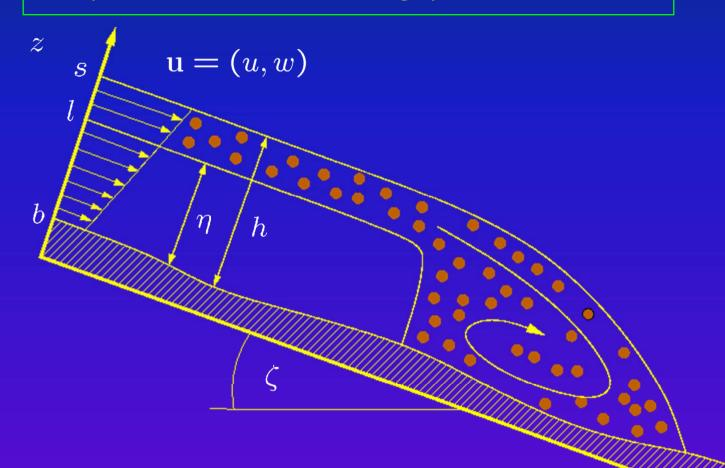




Johnson et al (2012) J. Geophys. Res. 117, F01032



Transport and accumulation of large particles



- large particles segregate to the surface
- where the velocity is greatest and
- are transported to the flow front where they are
- over run and recirculated by particle size segregation

A depth averaged theory for particle size segregation

Gray & Kokelaar (2010) J. Fluid Mech. 652, 105-137 + ERRATUM 657, 539.

- ullet Integrating the segregation-remixing equation w.r.t z
- subject to the no flux and kinematic boundary conditions gives

$$\frac{\partial}{\partial t}(h\overline{\phi}) + \frac{\partial}{\partial x}(h\overline{\phi}\overline{u}) = 0.$$

where the depth-averaged concentration and flux are

$$ar{\phi} = rac{1}{h} \int_b^s \phi \, dz \quad ext{and} \quad \overline{\phi u} = rac{1}{h} \int_b^s \phi u \, dz,$$

- Stratification experiments suggest
 - avalanches segregate rapidly by size
 - the segregation can be very sharp
 - that there is velocity shear through the avalanche depth

The large particle transport equation

- Assuming the velocity profile is linear with depth and
- the particle size distribution is always sharply inversely graded

$$u = \alpha \bar{u} + 2(1-\alpha)\bar{u}\left(\frac{z-b}{h}\right), \quad \phi = \left\{ \begin{array}{l} 0, & l < z \le s, \\ 1, & b \le z < l. \end{array} \right.$$

implies

$$har{\phi} = \eta, \qquad h\overline{\phi}\overline{u} = \eta \overline{u} - (1-lpha)\overline{u}\eta \left(1-rac{\eta}{h}
ight)$$

- substituting into the depth-averaged segregation equation
- yields the large particle transport equation

$$\frac{\partial \eta}{\partial t} + \frac{\partial}{\partial x}(\eta \bar{u}) - \frac{\partial}{\partial x}\left((1-\alpha)\bar{u}\eta\left(1-\frac{\eta}{h}\right)\right) = 0.$$

• for the evolution of the inversely graded shock interface η .

Remarkable similarity to the segregation equation!

• Using $\eta = h\bar{\phi}$ this can also be rewritten as

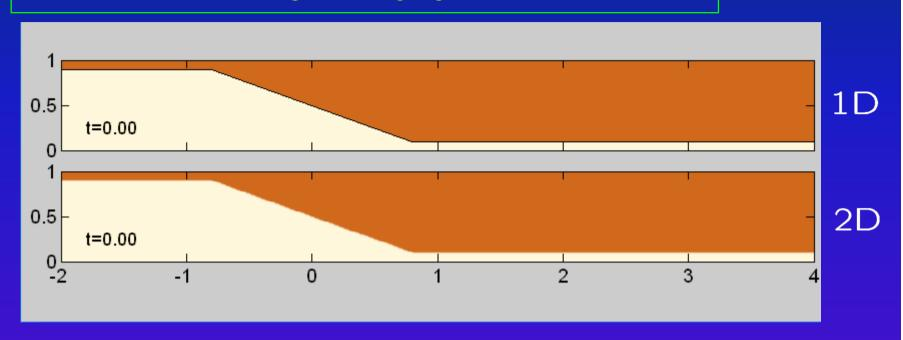
$$\frac{\partial}{\partial t}(h\bar{\phi}) + \frac{\partial}{\partial x}(h\bar{\phi}\bar{u}) - \frac{\partial}{\partial x}((1-\alpha)h\bar{u}\bar{\phi}(1-\bar{\phi})) = 0.$$

Remarkably similar to the segregation equation

$$\frac{\partial \phi}{\partial t} + \frac{\partial}{\partial x}(\phi u) + \frac{\partial}{\partial z}(\phi w) - S_{ls}\frac{\partial}{\partial z}(\phi(1-\phi)) = \frac{\partial}{\partial z}\left(D_r\frac{\partial \phi}{\partial z}\right)$$

- from which it is derived. We therefore know
 - large grains transported forwards ⇒ bouldery flow front
 - small grains transported backwards ⇒ fines rich tail

Formation of a breaking size segregation wave

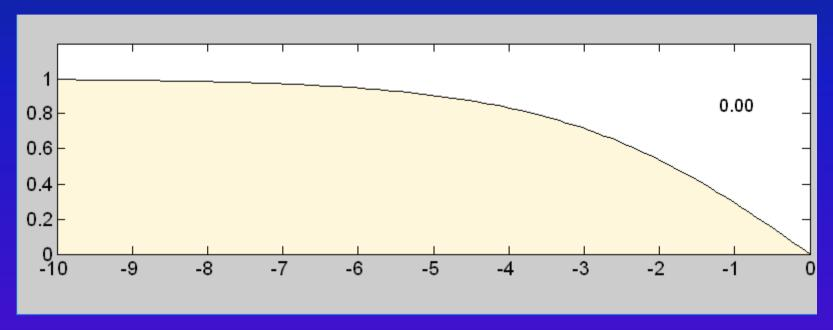


- once the grains have segregated into inversely graded layers
- solution is the same as the full theory

Gray, Shearer & Thornton (2006) *Proc. Roy. Soc.* **462**, 947-972 Shearer *et al.* (2008) *European J. Applied Math.* **19**, 61-86.

- except when the interface breaks and
- a jump forms instead of a breaking size segregation wave
- Net large/small particle transport is exactly the same.

Large particle accumulation at an avalanche flow front



$$\xi = x - u_F t$$

- Initially the avalanche front is composed of fines
- large particle are transported to the flow front
- where they are over run and are recirculated
- inversely graded avalanche connected to large rich front
- by shock whose position is found by a shock fitting procedure

Can depth-averaged models capture finger formation?



A two-dimensional fully coupled model

• For avalanche thickness h, small particle thickness η and depth-averaged velocity \overline{u} the 2D coupled model is

$$\frac{\partial h}{\partial t} + \operatorname{div}(h\overline{u}) = 0,$$

$$\frac{\partial \eta}{\partial t} + \operatorname{div}\left(\eta \overline{u} - (1 - \alpha)\eta\left(1 - \frac{\eta}{h}\right)\overline{u}\right) = 0,$$

$$\frac{\partial}{\partial t}(h\overline{u}) + \operatorname{div}(h\overline{u} \otimes \overline{u}) + \operatorname{grad}\left(\frac{1}{2}h^2 \cos \zeta\right) = hS,$$

source terms composed of gravity and basal friction

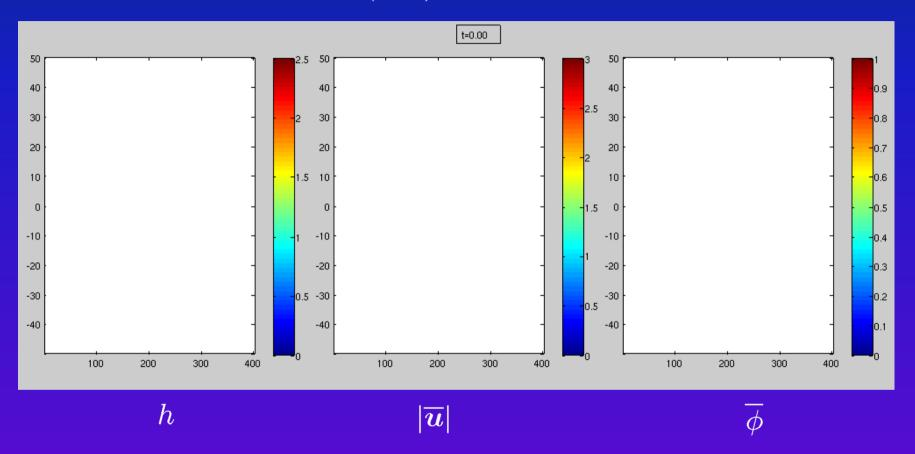
$$S = \begin{pmatrix} \sin \zeta - \mu(\overline{u}/|\overline{u}|) \cos \zeta, \\ -\mu(\overline{v}/|\overline{u}|) \cos \zeta, \end{pmatrix}$$

• coupling through $\bar{\phi}=\eta/h$ dependent friction coefficient

$$\mu = \left(1 - \bar{\phi}\right)\mu^L + \bar{\phi}\mu^S$$

• Depth averaged coupled simulations ...

Woodhouse et al. (2012), J. Fluid Mech. 709, 543-580.



- captures the instability mechanism, BUT model is too simple
- ... as it is ill-posed when $Fr = (1-\alpha)^{-1}(2\phi-1)^{-1}$
- dissipation is sufficient to make it well-posed!
- BUT what form should rheology take?







